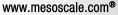


Human U-PAR



Ordering Information

MSD Customer Service Phone: 1-240-314-2795 Fax: 1-301-990-2776 Email: CustomerService@ mesoscale.com

Scientific Support

Phone: 1-240-314-2798 Email: ScientificSupport@ mesoscale.com

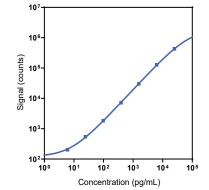
Company Address

MESO SCALE DISCOVERY® A division of Meso Scale Diagnostics, LLC. 1601 Research Boulevard Rockville, MD 20850-3173 USA

	Product Options	Catalog Number	Description	
B	Singleplex	K1514SR-2	R-PLEX Human U-PAR Assay with SECTOR™ plates	
		K1514SR-22	R-PLEX Human U-PAR Assay with QuickPlex® plates	
	Antibody Set	F214S-3	R-PLEX Human U-PAR Antibody Set	
	Protocol	R-PLEX Product Inserts are	roduct Inserts are available at <u>www.mesoscale.com</u>	

R-PLEX[®] Antibody Sets and Assays provide an expanded menu of electrochemiluminescence reagents for biomarker discovery and development. The Antibody Sets include a matched biotinylated capture and SULFO-TAG[™] conjugated detection antibody pair and Calibrator for the quick and easy development of highly sensitive immunoassays. R-PLEX Assays add diluents, MSD GOLD[™] Read Buffer B, and either MSD GOLD small spot streptavidin QuickPlex or SECTOR plates, providing a complete set of components to develop and run an assay. R-PLEX Assays with QuickPlex plates can only be read on MESO[®] QuickPlex Q 60MM instruments. R-PLEX Assays with SECTOR plates can be read on all MESO SECTOR[®] and MESO QuickPlex[®] SQ 120/120MM instruments.

Representative Calibration Curve and Sensitivity



Calibrator Stock (20X)	500,000 pg/mL
Calibrator Standard 1 (top of curve); 20-fold Calibrator stock dilution	25,000 pg/mL
LLOD	5.0 pg/mL

Representative data using the primary diluent pair in singleplex are presented above. The calibration curve was fitted with a 4-parameter logistic (or sigmoidal dose-response) model with a $1/Y^2$ weighting. The lower limit of detection (LLOD) is a calculated concentration corresponding to the signal 2.5 standard deviations above the background (zero Calibrator).

Refer to the R-PLEX Singleplex Product Insert when developing a singleplex assay. Use the R-PLEX Multiplex Product Insert when developing a multiplex R-PLEX assay. For multiplexing a combination of R-PLEX and U-PLEX[®] Antibody Sets, refer to the U-PLEX Development Pack product insert. These inserts as well as R-PLEX assay datasheets are available at <u>www.mesoscale.com</u>.

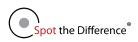
Sample Dilution

The R-PLEX Human U-PAR Antibody Set has been tested with the following sample type(s) at the specified dilution in assay diluent.

Sample Type	Fold Dilution	
Plasma	2	

For Research Use Only. Not for use in diagnostic procedures.

The fold dilution specified is a suggested dilution. We recommend that sample dilution and other assay parameters be optimized prior to running samples.





Source

Calibrator	Recombinant Human U-PAR expressed in a mouse cell line	
Antibodies	Capture antibody - goat monoclonal, detection antibody - mouse monoclonal	
Assay Generation	A	

Recommended Assay Components

The following items are recommended for developing assays using R-PLEX Antibody Sets.

Plates for Singleplex Assay Development

Plates are available in packs of 1, 5, 30, 120, and 510.

Description	Catalog No.	Included in:
MSD GOLD 96-well Small Spot Streptavidin SECTOR Plates	L45SA	K1514QR-2
MSD GOLD 96-well Small Spot Streptavidin QuickPlex Plates	L4BSA	K1514QR-22

Buffers

Description	Catalog No.	Included in:
Diluent 100 (50 mL)	R50AA-4	K1514QR
MSD GOLD Read Buffer B (90 mL)	R60AM-2	K1514QR
MSD Wash Buffer (20X, 100 mL)	R61AA-1	-
MSD Tris Wash Buffer (10X, 200 mL)	R61TX-2	-

Diluent Compatibility

The R-PLEX Human U-PAR Antibody Set has been tested with the following diluent pair(s). The primary diluent pair was used for generating the data shown above and is included in the R-PLEX Human U-PAR Assay. Alternate diluent pairs may be considered for use with R-PLEX Antibody Sets, based on the sample type.

Tested Diluent Pair	Assay Diluent		Antibody Diluent	
	Description	Catalog No.	Description	Catalog No.
Primary	Diluent 12	R50JA	Diluent 12	R50JA

Diluents sufficient to run 40 samples per plate in duplicate with up to a 10-fold sample dilution are provided with R-PLEX assays.

Additional assay diluent may be necessary for samples that are diluted greater than 10-fold and can be ordered separately. Diluent 100 may be used in place of assay diluent for samples that require high dilution. Testing of different diluents can help optimize assays for specific experimental conditions and sample types.

MSD offers a range of assay and antibody diluents for separate purchase. Please view our website at <u>www.mesoscale.com/R-PLEX</u> for more details on compatible diluents for R-PLEX assays.

MESO SCALE DISCOVERY, Meso Scale Diagnostics, www.mesoscale.com, MSD, MSD (design), MSD GOLD, MESO, QuickPlex, SECTOR, SULFO-TAG, R-PLEX, R-PLEX (design), U-PLEX, 96 WELL SMALL-SPOT (design), and Spot the Difference are trademarks and/or service marks of Meso Scale Diagnostics, LLC. ©2016-2022 Meso Scale Diagnostics, LLC. All rights reserved.

