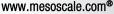


Human Cathepsin L2



Ordering Information

MSD Customer Service Phone: 1-240-314-2795 Fax: 1-301-990-2776 Email: CustomerService@ mesoscale.com

Scientific Support

Phone: 1-240-314-2798 Email: ScientificSupport@ mesoscale.com

Company Address

Meso Scale Discovery A division of Meso Scale Diagnostics, LLC. 1601 Research Boulevard Rockville, MD 20850-3173 USA

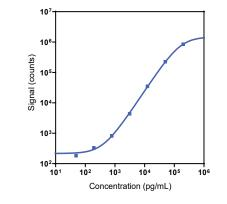
For Research Use Only. Not for use in diagnostic

procedures.

®	Product Options	Catalog Number	Description
	Singleplex	K151AJGR-2	R-PLEX Human Cathepsin L2 Assay with SECTOR™ plates
		K151AJGR-22	R-PLEX Human Cathepsin L2 Assay with QuickPlex Ultra [™] plates
	Antibody Set	F21AJG-3	R-PLEX Human Cathepsin L2 Antibody Set
	Protocol	Assay Protocol 1 in the R-F	PLEX Antibody Sets Singleplex Assays Insert

MESO SCALE DISCOVERY[®] R-PLEX Antibody Sets and Assays provide an expanded menu of electrochemiluminescence reagents for biomarker discovery and development. The Antibody Sets include a matched, biotinylated capture and SULFO-TAG[™] conjugated detection antibody pair and Calibrator for the quick and easy development of highly sensitive immunoassays. R-PLEX[®] Assays add diluents, MSD GOLD[™] Read Buffer B, and the appropriate plates, providing a complete set of components to develop and run an assay. R-PLEX Assays with QuickPlex Ultra plates can only be read on the MESO[®] QuickPlex Q 60MM instrument. R-PLEX Assays with SECTOR plates can be read on all MESO SECTOR[®] instruments and the MESO QuickPlex[®] SQ 120/120MM instrument.

Representative Calibration Curve and Sensitivity



Calibrator Stock (20X)	4,000,000 pg/mL
Calibrator Standard 1 (top of curve); 20-fold Calibrator stock dilution	200,000 pg/mL
LLOD	189 pg/mL

Representative data using the primary diluent pair in singleplex are presented above. The calibration curve was fitted with a 4-parameter logistic (or sigmoidal dose-response) model with a $1/Y^2$ weighting. The lower limit of detection (LLOD) is a calculated concentration corresponding to the signal 2.5 standard deviations above the background (zero Calibrator).

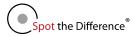
For developing individual assays using R-PLEX Antibody Sets or Assays, please refer to the R-PLEX Antibody Sets& Singleplex Assays product insert. For multiplex assay development using R-PLEX Antibody Sets, use the R-PLEX Antibody Sets & Multiplex Assays product insert. For multiplexing, a combination of R-PLEX and U-PLEX® Antibody Sets, refer to the U-PLEX Development Pack product insert. The detailed instruction manuals as well as the R-PLEX assay datasheets are available at https://www.mesoscale.com.

Sample Dilution

The R-PLEX Human Cathepsin L2 Antibody Set has been tested with the following sample type(s) at the specified dilution in assay diluent.

Sample Type	Recommended Fold Dilution	
Serum	Neat	
Plasma	Neat	

The fold dilution specified is a suggested dilution. We recommend that sample dilution and other assay parameters be optimized before running samples.





Source

Calibrator	Recombinant Human Cathepsin L2 expressed in a mouse cell line	
Antibodies	Capture antibody - sheep monoclonal, detection antibody - sheep monoclonal	
Assay Generation	A	

Recommended Assay Components

The following items are recommended for developing assays using R-PLEX Antibody Sets.

Plates for Singleplex Assay Development

Plates are available in packs of 1, 5, 30, 120, and 510.

Description	Catalog No.	Included in:
MSD GOLD 96-well Small Spot Streptavidin SECTOR Plates	L45SA	K151AJGR-2
96-well Small Spot Streptavidin QuickPlex Ultra Plates	L4BLA	K151AJGR-22

Buffers

Description	Catalog No.	Included in:
Diluent 100 (50 mL)	R50AA-4	K151AJGR
MSD GOLD Read Buffer B (90 mL)	R60AM-2	K151AJGR
MSD Wash Buffer (20X, 100 mL)	R61AA-1	-
MSD Tris Wash Buffer (10X, 200 mL)	R61TX-2	-

Diluent Compatibility

The R-PLEX Human Cathepsin L2 Antibody Set has been tested with the following diluent pair(s). The primary diluent pair was used for generating the data shown above and is included in the R-PLEX Human Cathepsin L2 Assay. Alternate diluent pairs may be considered for use with R-PLEX Antibody Sets, based on the sample type.

Tested Diluent Pair	Assay Diluent		Antibody Diluent	
	Description	Catalog No.	Description	Catalog No.
Primary	Diluent 12	R50JA	Diluent 11	R55BA
Alternate 1	Diluent 57	R50BZ	Diluent 3	R50AP

Diluents sufficient to run 40 samples per plate in duplicate with up to a 10-fold sample dilution are provided with R-PLEX assays.

Additional assay diluent may be necessary for samples that are diluted greater than 10-fold and can be ordered separately. Diluent 100 may be used in place of assay diluent for samples that require high dilution. Testing of different diluents can help optimize assays for specific experimental conditions and sample types.

MSD offers a range of assay and antibody diluents for separate purchase. Please view our website at <u>www.mesoscale.com/R-PLEX</u> for more details on compatible diluents for R-PLEX assays.

MESO SCALE DISCOVERY, MESO SCALE DIAGNOSTICS, www.mesoscale.com, MSD, MSD (design), MSD GOLD, MESO, QuickPlex, QuickPlex, Ultra, SECTOR, SULFO-TAG, R-PLEX, R-PLEX (design), U-PLEX, 96 WELL SMALL-SPOT (design), and Spot the Difference are trademarks and/or service marks of Meso Scale Diagnostics, LLC. ©2016-2025 Meso Scale Diagnostics, LLC. All rights reserved.

