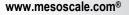


## Human Autotaxin

**Product Options** 

Singleplex

Antibody Set



#### Ordering Information

MSD Customer Service Phone: 1-240-314-2795 Fax: 1-301-990-2776 Email: CustomerService@ mesoscale.com

**Scientific Support** 

mesoscale.com

A division of

Phone: 1-240-314-2798 Email: ScientificSupport@

Company Address MESO SCALE DISCOVERY®

Meso Scale Diagnostics, LLC.

1601 Research Boulevard Rockville, MD 20850-3173 USA

# Protocol R-PLEX Product Inserts are available at <a href="https://www.mesoscale.com">https://www.mesoscale.com</a> R-PLEX® Antibody Sets and Assays provide an expanded menu of electrochemiluminescence reagents for biomarker discovery and development. The Antibody Sets include a matched, biotinylated capture and SULFO-TAG™ conjugated detection antibody pair and Calibrator for the quick and easy development of highly sensitive immunoassays. R-PLEX Assays add diluents, MSD GOLD™ Read Buffer B, and either MSD GOLD small spot streptavidin QuickPlex® or SECTOR plates, providing a complete set of components to develop and run an assay. R-PLEX Assays with QuickPlex plates can only be read on MESO® QuickPlex Q 60MM instruments. R-PLEX Assays with SECTOR plates can

**R-PLEX Human Autotaxin Antibody Set** 

R-PLEX Human Autotaxin Assay with SECTOR™ plates

Description

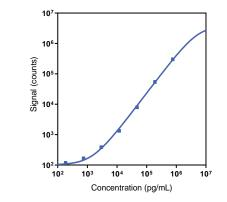
### Representative Calibration Curve and Sensitivity

**Catalog Number** 

be read on all MESO SECTOR® and MESO QuickPlex® SQ 120/120MM instruments.

K151AMTR-2

F21AMT-3



Calibrator Stock (20X)	15,000,000 pg/mL
Calibrator Standard 1 (top of curve); 20-fold Calibrator stock dilution	750,000 pg/mL
LLOD	1,190 pg/mL

Representative data using the primary diluent pair in singleplex is presented above. The calibration curve was fitted with a 4-parameter logistic (or sigmoidal dose-response) model with a 1/Y<sup>2</sup> weighting. The lower limit of detection (LLOD) is a calculated concentration corresponding to the signal 2.5 standard deviations above the background (zero Calibrator).

For developing individual assays using R-PLEX Antibody Sets or Assays, please refer to the R-PLEX Antibody Sets & Singleplex Assays product insert. For multiplex assay development using R-PLEX Antibody Sets, use the R-PLEX Antibody Sets & Multiplex Assays product insert. For multiplexing a combination of R-PLEX and U-PLEX<sup>®</sup> Antibody Sets, refer to the U-PLEX Development Pack product insert. The detailed instruction manuals as well as the R-PLEX assay datasheets are available at <a href="https://www.mesoscale.com">https://www.mesoscale.com</a>.

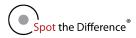
#### **Sample Dilution**

The R-PLEX Human Autotaxin Antibody Set has been tested with the following sample type(s) at the specified dilution in assay diluent.

Sample Type	Recommended Fold Dilution	
Serum	16	
EDTA Plasma	8	

For Research Use Only. Not for use in diagnostic procedures.

The fold dilution specified is a suggested dilution. We recommend that sample dilution and other assay parameters be optimized before running samples.





#### Source

Calibrator	Recombinant Human Autotaxin expressed in a mouse cell line		
Antibodies	Capture antibody - mouse monoclonal, detection antibody - goat polyclonal		
Assay Generation	Α		

#### **Recommended Assay Components**

The following items are recommended for developing assays using R-PLEX Antibody Sets.

Singleplex Assay Development: U-PLEX 2-Assay Development Packs are recommended and are available in packs of 1, 5, and 25 plate sizes. Streptavidin-coated plates are not recommended for this Antibody Set.

Description	Catalog No.	
U-PLEX 2-Assay Development Pack	K15227N	

#### Buffers

Description	Catalog No.	Included in:
Diluent 100 (50 mL)	R50AA-4	K151AMTR
MSD GOLD Read Buffer B (90 mL)	R60AM-2	K151AMTR
MSD Wash Buffer (20X, 100 mL)	R61AA-1	-
MSD Tris Wash Buffer (10X, 200 mL)	R61TX-2	-

#### **Diluent Compatibility**

The R-PLEX Human Autotaxin Antibody Set has been tested with the following diluent pair(s). The primary diluent pair was used for generating the data shown and is included in the R-PLEX Human Autotaxin Assay. Alternate diluent pairs may be considered for use with R-PLEX Antibody Sets, based on the sample type.

Tested Diluent Pair	Assay Diluent		Antibody Diluent	
	Description	Catalog No.	Description	Catalog No.
Primary	Diluent 57	R50BZ	Diluent 3	R50AP

Diluents sufficient to run 40 samples per plate in duplicate with up to 10-fold sample dilution are provided with R-PLEX assays.

Additional assay diluent may be necessary for samples that are diluted greater than 10-fold and can be ordered separately. Diluent 100 may be used in place of assay diluent for samples that require high dilution. Testing of different diluents can help optimize assays for specific experimental conditions and sample types.

MSD offers a range of assay and antibody diluents for separate purchase. Please view our website at <u>www.mesoscale.com/R-PLEX</u> for more details on compatible diluents for R-PLEX assays.

MESO SCALE DISCOVERY, Meso Scale Diagnostics, www.mesoscale.com, MSD, MSD (design), MSD GOLD, MESO, QuickPlex, SECTOR, SULFO-TAG, R-PLEX, R-PLEX (design), U-PLEX, 96 WELL SMALL-SPOT (design), and Spot the Difference are trademarks and/or service marks of Meso Scale Diagnostics, LLC. ©2016-2023 Meso Scale Diagnostics, LLC. All rights reserved.

